Water Development Commission October 18, 2022











In 2021, Iron County Experienced:

The State's **Groundwater Management Plan.**

Highest growth rate of all Utah counties.

Its **second driest** consecutive years on record.

Its **second warmest** year on record.

The most costly and damaging flooding.



CEDAR VALLEY WATER BUDGET (ALL USERS)

CURRENT WATER SUPPLY

CURRENT WATER USAGE

OUTSTANDING WATER RIGHTS

AVAILABLE WATER W/ PVWS

SAFE YEILD

21,000

CURRENT DEFICIT

21,000

7,000

WR'S TO BE CUT BY GMP

21,000

29,000

PVWS PROJECT

21,000

15,000

MUNICIPAL WATER RIGHT REDUCTION

(CEDAR CITY, ENOCH CITY, & WATER DISTRICT)



CONSERVE

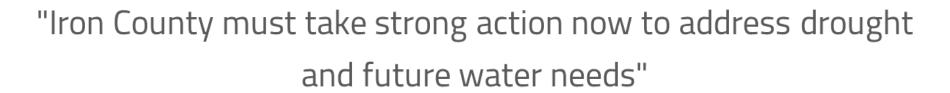


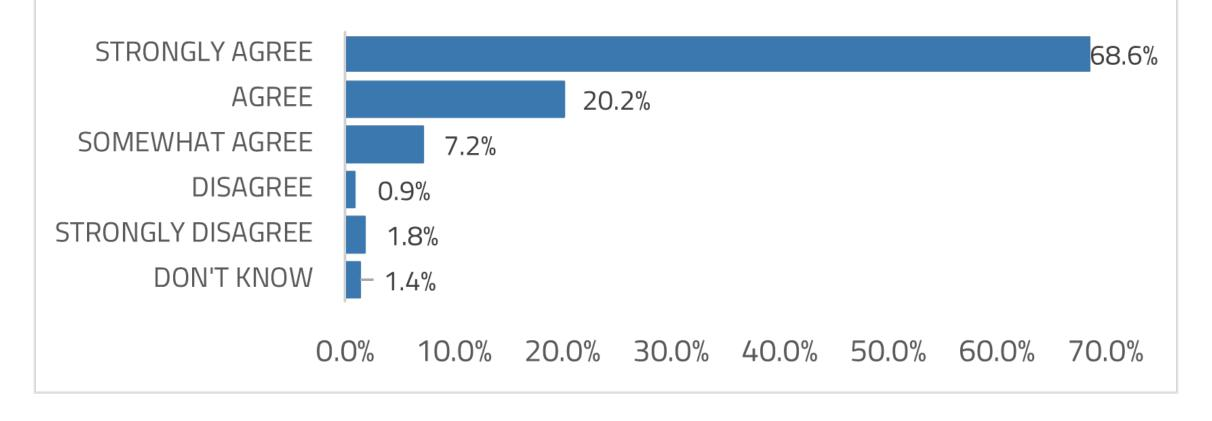


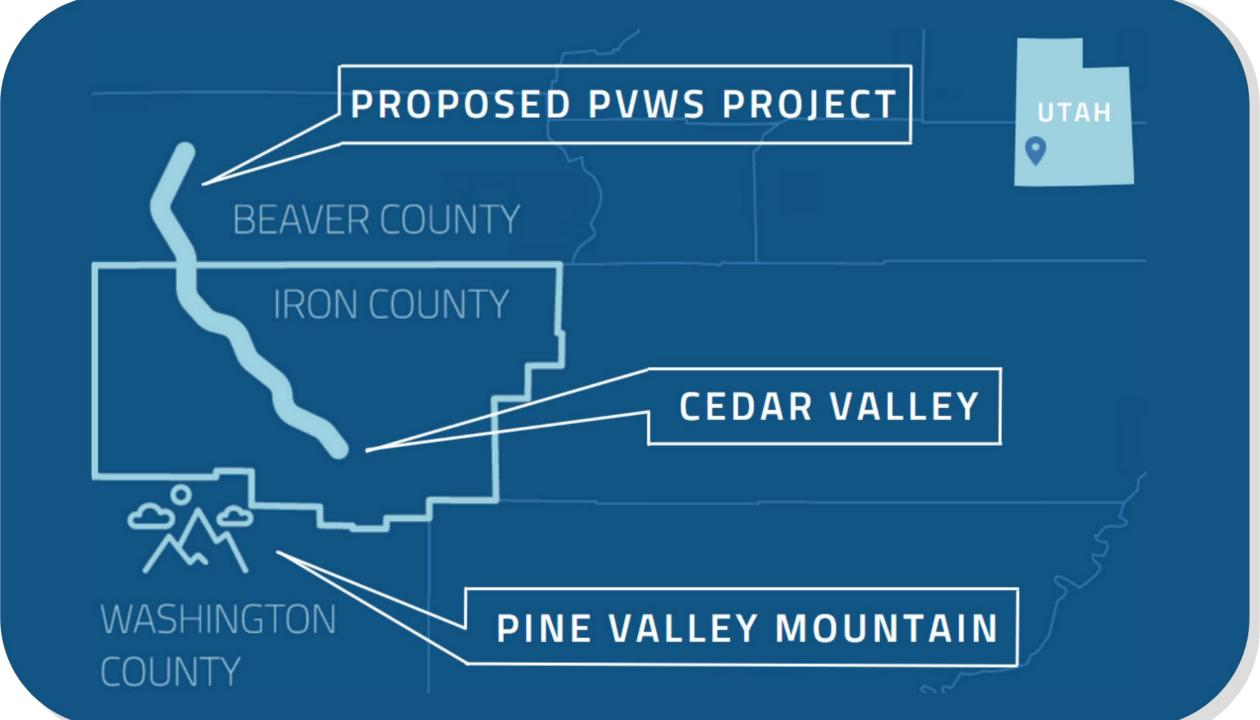
REUSE & RECHARGE

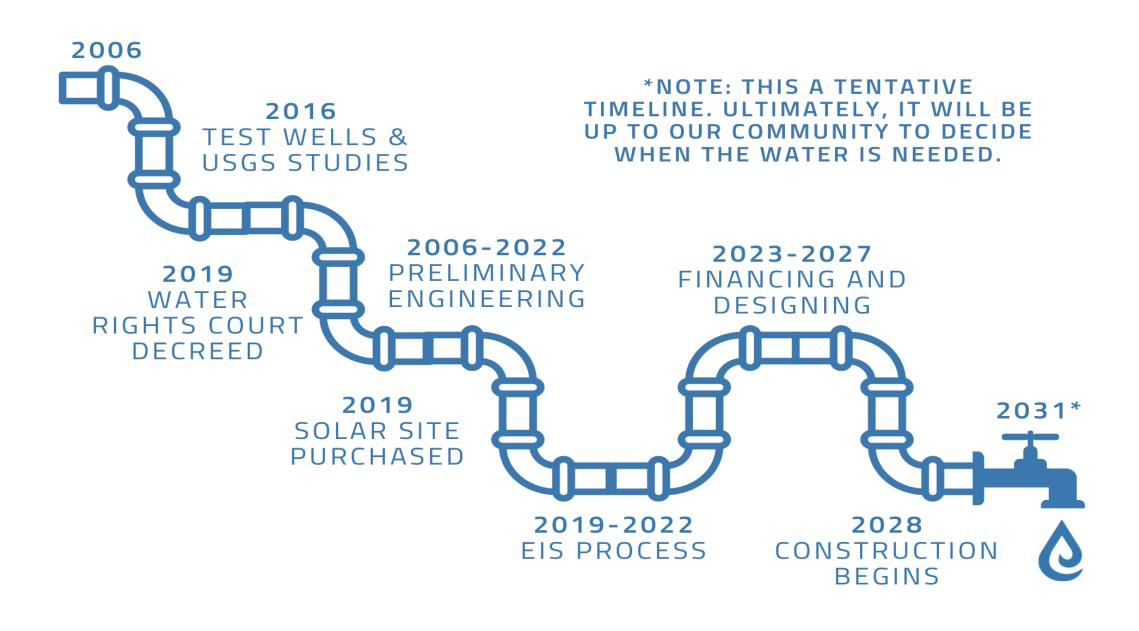
SOURCE/SUPPLY












PINE VALLEY WATER SUPPLY PROJECT



WET MEADOW HABITAT AREA FOR SAGE GROUSE



POWERED BY A
FULLY RENEWABLE
SOLAR POWER
SYSTEM



SUPPLEMENTAL WATER FOR BIG GAME AND OTHER ANIMALS

2019

Water Right Settlement 15,000 AF approved for District

2019-2023

Environmental Process

2023-2026

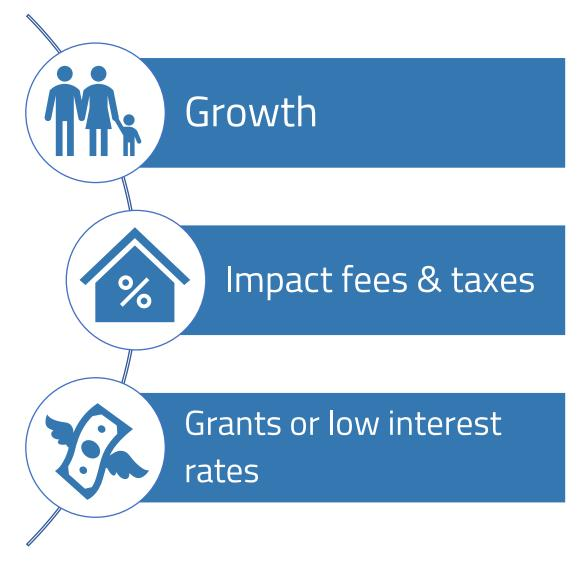
Engineering & Design

2031

Water delivered to Cedar Valley If the Pine Valley Water Supply Project was paid back by the current residents only:

\$260M 3% 40 yr \$930K /month 20,000 Households \$46.54 increase to your monthly bill in 2030

Considerations that will lower the cost per household:





Any Questions? Time permitting





