

Tim Davis Director, Division of Drinking Water



#### **Our Goals**



Healthy families, communities and businesses



Access to safe and reliable drinking water



Sustainable growth + a thriving economy

### **Overall Current Need**



## 2021 survey of all public water systems

Identified immediate infrastructure needs



Response Rate

GOPB applications for drinking water projects

\$2 billion+







#### 100 point scale

- Hardship criteria
   (Median Adjusted Gross
   Income/drinking water rates)
- Health and risk-based criteria
- Regionalization

### **Priority List** Overview



01

Rural and urban




02

Large and small scale



High earthquake risk



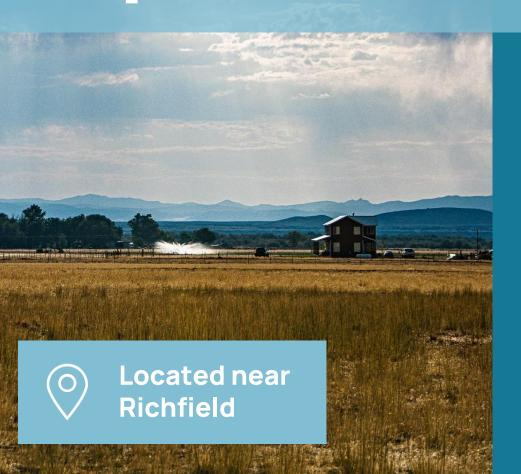
# The top 74 projects are largely hardship communities.





\$240M hardship projects

# Austin Community Special Service District



Two struggling water systems will connect to an existing water system - making all three stronger as a result.

- More ratepayers
- A shared operator



**Community Investment** 

Communities must have "skin in the game"

### Raise local rates to a reasonable level

Board requirement - rates at or above 1.75% of the local MAGI to receive ARPA dollars

### Invest in local infrastructure

Incremental rate increases allow communities to be proactive in infrastructure investments



# State Matching Funding

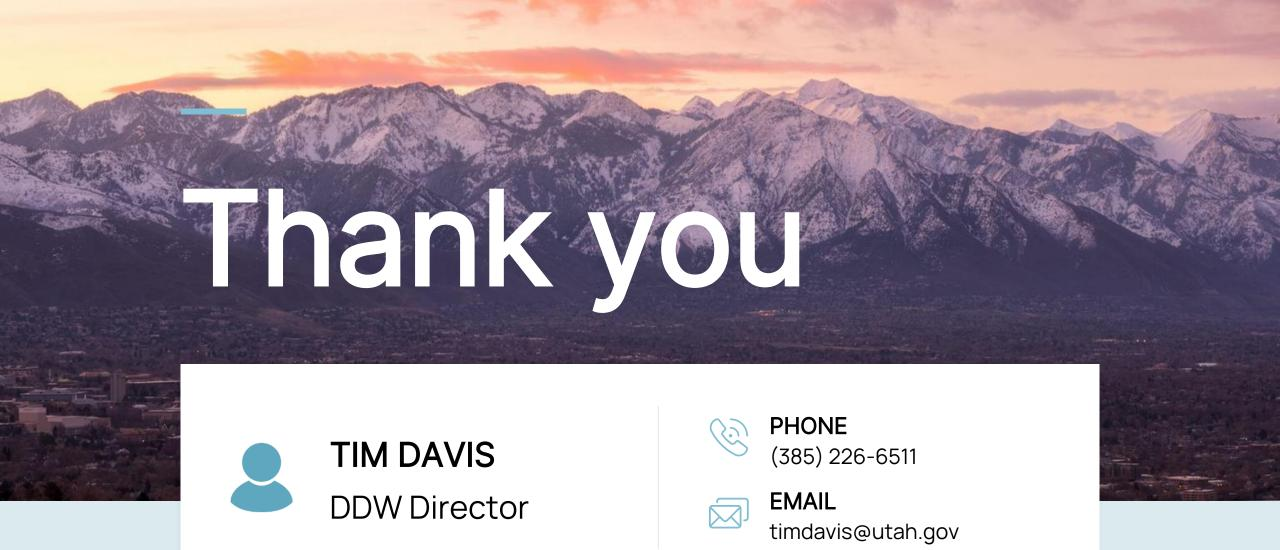
State matching funds for the remaining 3 years of the Bipartisan Infrastructure Act

= \$140 million in additional funding to help communities across Utah address their drinking water needs.

Four dollars for every One dollar of State

Match





**Questions? Contact us**